



Key results from the survey on organic agriculture worldwide 2012 Part 3: Organic agriculture in the regions 2010

Research Institute of Organic Agriculture FiBL, Frick, Switzerland, in cooperation with the International Federation of Organic Agriculture Movements IFOAM

Supported by: Swiss State Secretariat of Economic Affairs, International Trade Centre, NürnbergMesse

Data as published February 2012 in *The World of Organic Agriculture. Statistics and Emerging Trends 2012* For updates check <u>www.organic-world.net</u>

http://www.organic-world.net/yearbook-2012-presentations.html?&L=0 Version of May 5, 2012







The Global Survey on Organic Agriculture: Supporters

> International Trade Centre, Geneva



 The Swiss State Secretariat of Economic Affairs SECO, Berne





 Nürnberg Messe, the organizers of the BioFach Organic Trade Fair






The World of Organic Agriculture 2012

The 13th edition of ,The World of Organic Agriculture', was published by FiBL and IFOAM in February 2012.*

> Contents:

- Results of the survey on organic agriculture worldwide;
- Organic agriculture in the regions and country reports;
- Australia, Azerbaijan, Benin, Bulgaria, Canada, Ethiopia, Iran, Pacific Islands, Peru, Thailand, Turkey and United States.
- Chapters on the global market, standards & legislations, voluntary standards, PGS and European market
- > Numerous tables and graphs.
- The book can be ordered via IFOAM.org and shop.FiBL.org.
 - *Willer, H, and Kilcher, L. (2012) The World of Organic Agriculture. Statistics and Emerging Trends 2012. IFOAM, Bonn, and FiBL, Frick







Website www.organic-world.net

- Detailed statistics in excel format (in progress)
- Graphs & Maps
- Data revisions
- News and background information







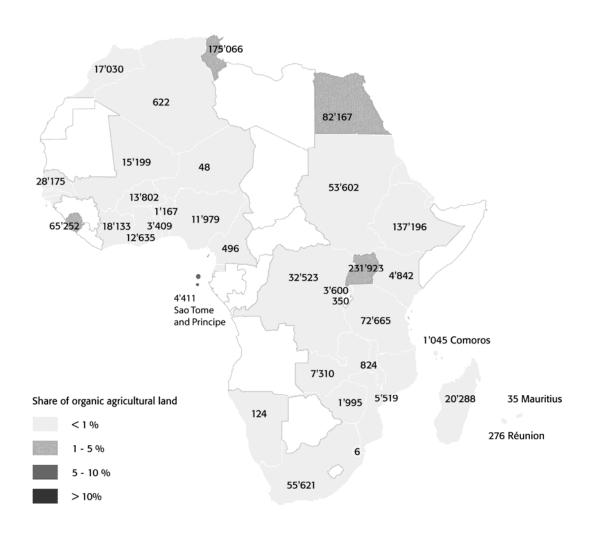
About this presentation

- This presentation summarizes the key results of the FiBL-IFOAM survey on organic agriculture worldwide 2012 (data 2010).
- In further presentations, other key results on organic agriculture world-wide and on crop data are presented.
- The presentations are available at http://www.organic-world.net/yearbook-2012presentations.html





Africa: Organic agricultural land by country 2010







Organic agriculture in Africa 2010

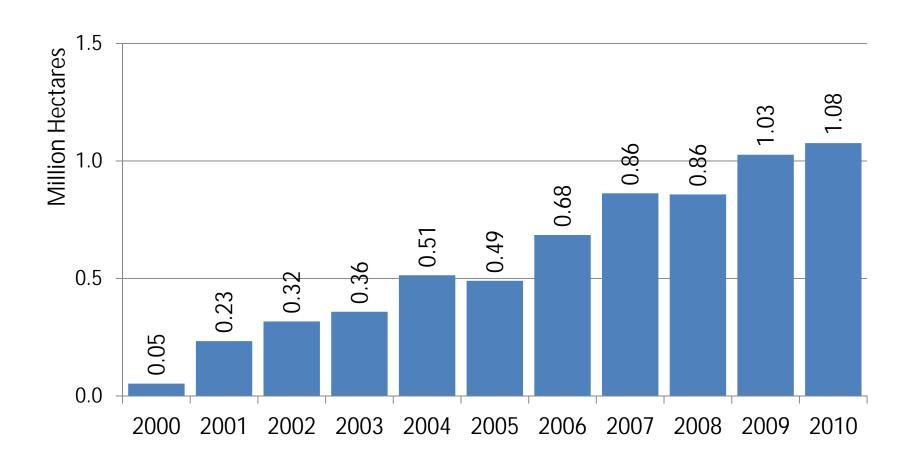
- > In Africa, there were 1.08 million hectares of certified organic agricultural land (data 2010).
- > This constitutes about three percent of the world's organic agricultural land.
- Almost 550'000 producers were reported.
- > The countries with the most organic land are Uganda (228'419 hectares), Tunisia (175'066 hectares), and Ethiopia (137'196 hectares).
- > The highest shares of organic land are in Sao Tome and Prince (7.9 percent), Egypt (2.2 percent), and Sierra Leone (1.9 percent).
- > The majority of certified organic produce in Africa is destined for export markets; in Uganda the export value for organic products was 37 million US dollars in 2009/2010.
- > The European Union, as the major recipient of these exports, is Africa's largest market for agricultural produce.

Source: FiBL-IFOAM Survey 2012





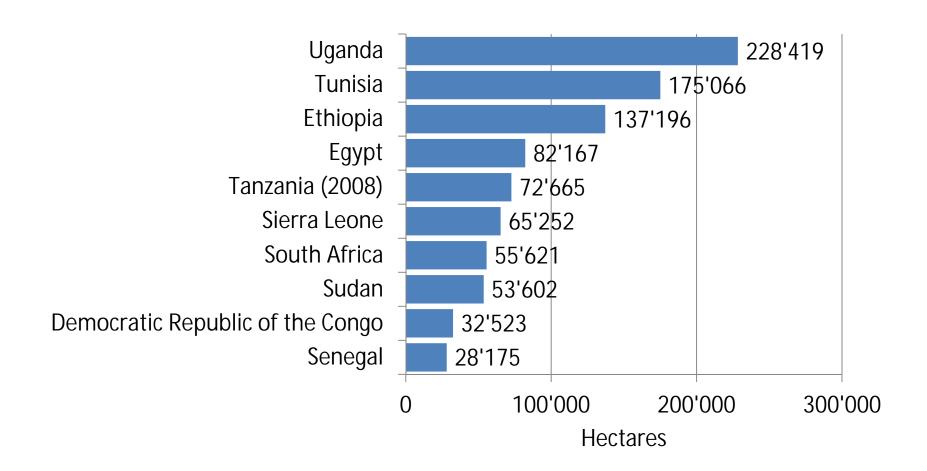
Africa: Development of organic agricultural land 2000-2010







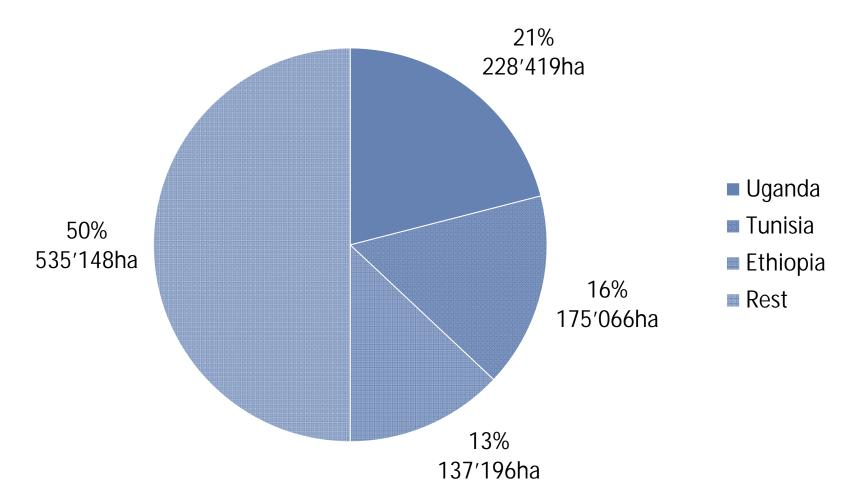
Africa: The ten countries with the most organic agricultural land 2010







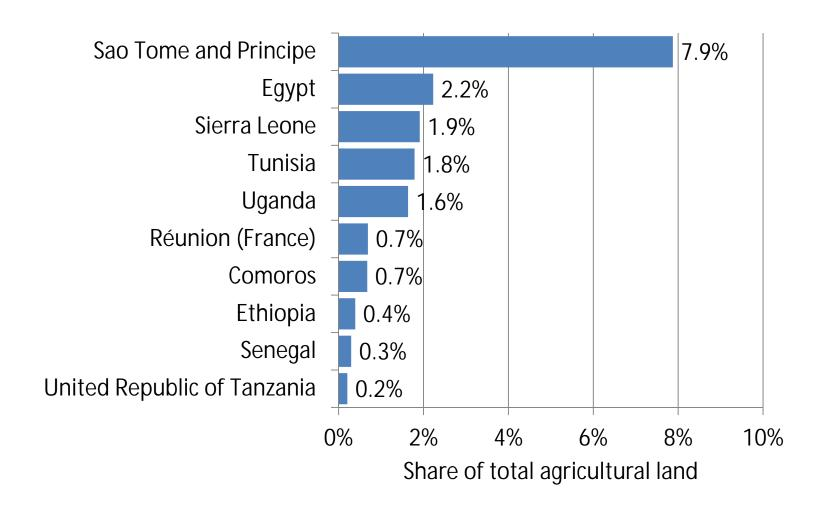
Africa: Distribution of organically managed agricultural land by country 2010 (total: 1.07 mio ha)







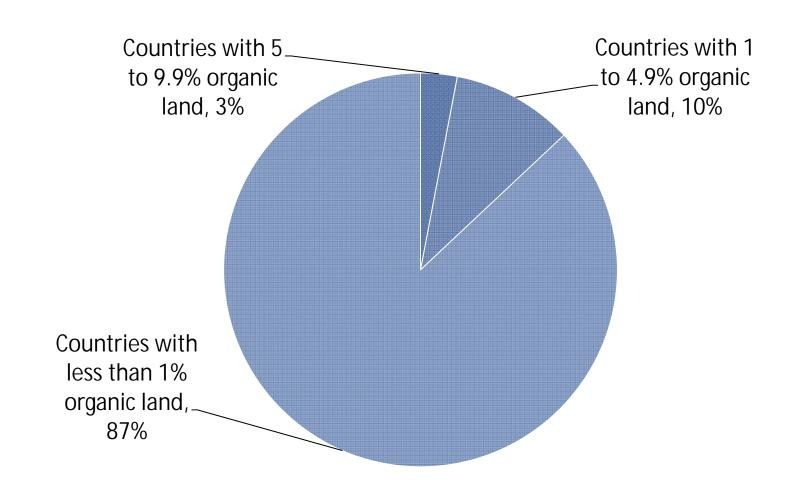
Africa: The ten countries with the highest shares of organic agricultural land 2010







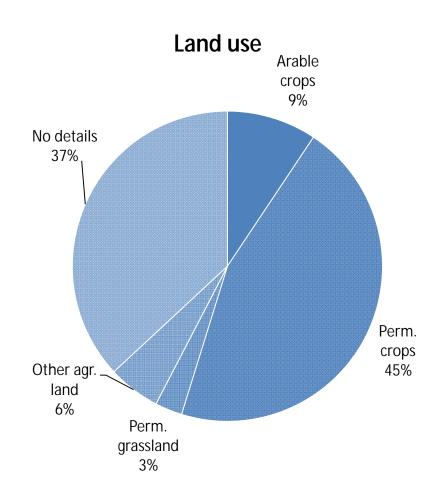
Africa: Distribution of shares of organic land 2010

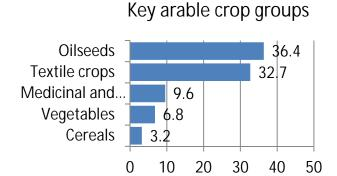




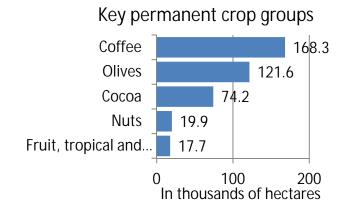


Africa: Use of organic agricultural land 2010 (total: 1.08 million hectares)





In thousands of hectares







Articles about Africa in the 2012 Edition of "The World of Organic Agriculture"

- Organic Farming in Africa: Latest Developments
 Hervé Bouagnimbeck
- Benin: Country ReportLaurent Glin
- Organic Agriculture in Ethiopia: Current Status and Perspectives

Addisu Alemayehu





Asia: Organic agricultural land by country 2010







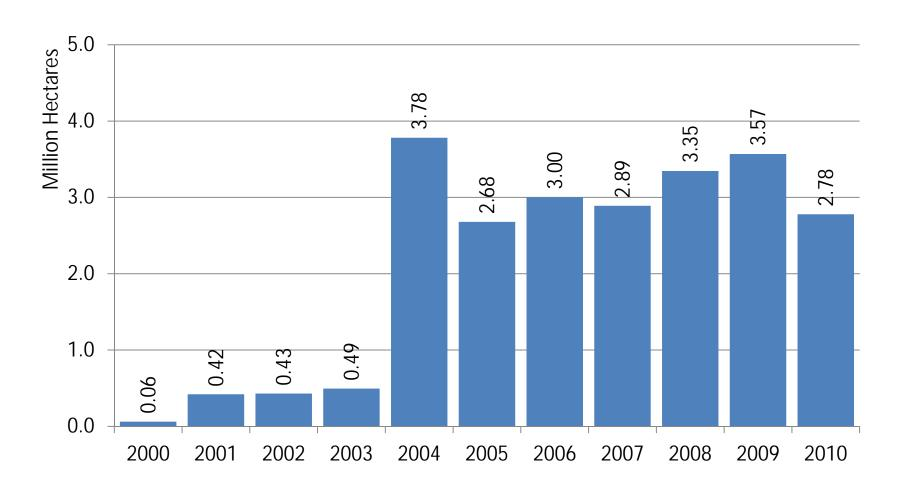
Organic Agriculture in Asia – Key Figures 2010

- > The total organic agricultural area in was Asia 2.8 million hectares in 2010.
- This constitutes seven percent of the world's organic agricultural land.
- There were 0.5 million producers reported.
- The leading countries by organic agricultural land are China (1.4 million hectares) and India (0.8 million hectares).
- > Timor-Leste has the most organic agricultural area as a proportion of total agricultural land (almost seven percent).





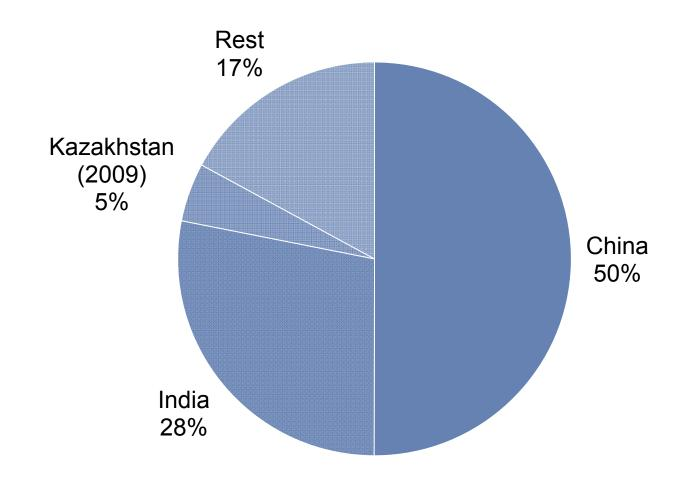
Asia: Development of organic agricultural land 2000-2010







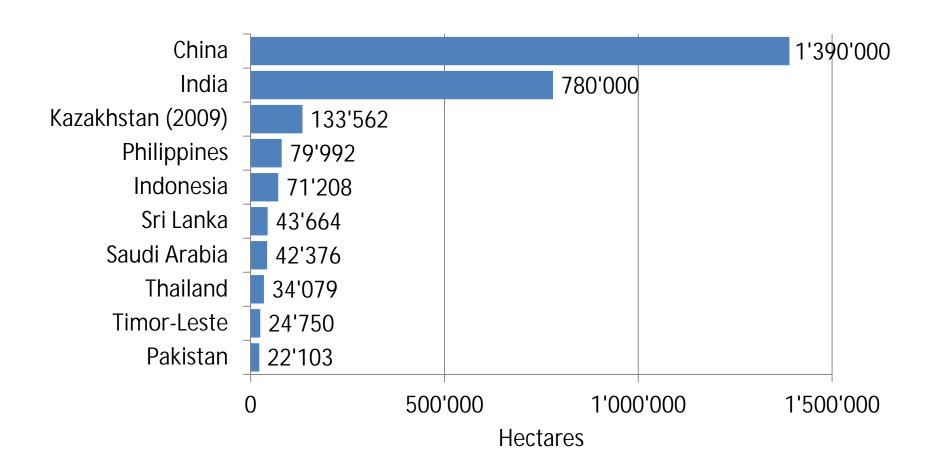
Asia: Distribution of organic agricultural land by country 2010 (total 2.8 million hectares)







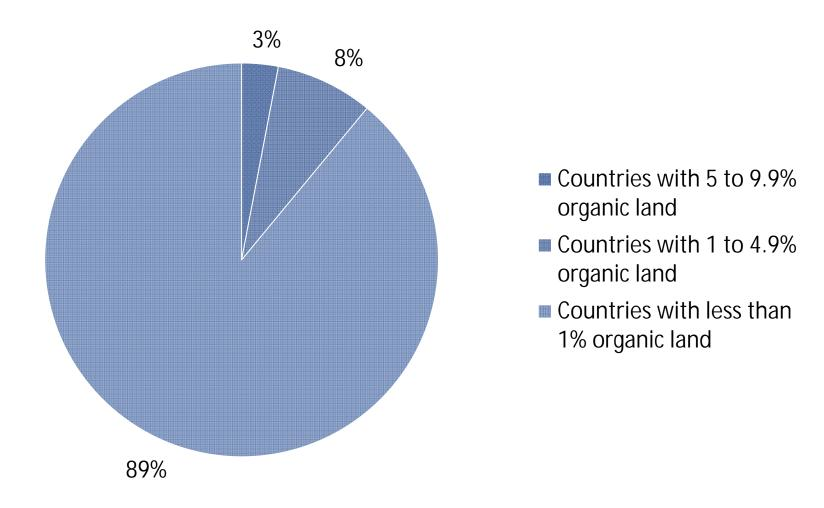
Asia: The ten countries with the most organic agricultural land 2010



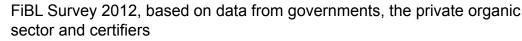




Asia: Distribution of shares of organic land 2010

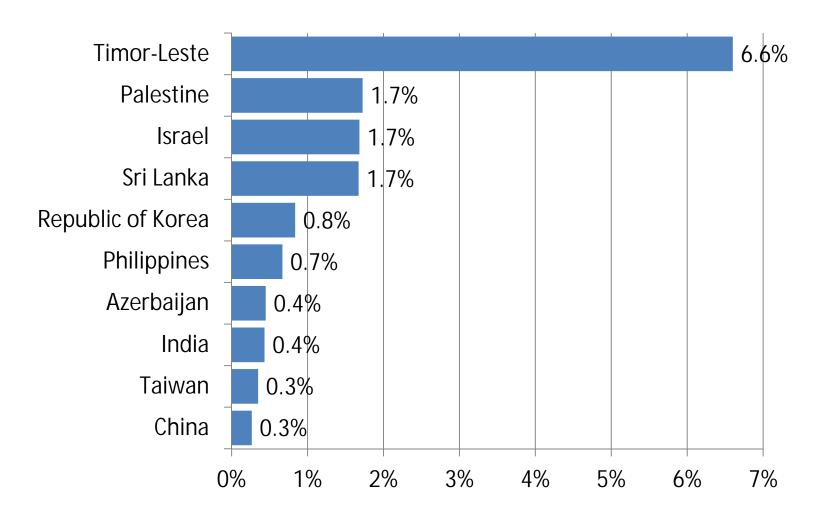




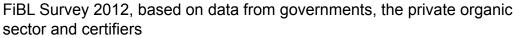




Asia: The ten countries/territories with the highest shares of organic agricultural land 2010

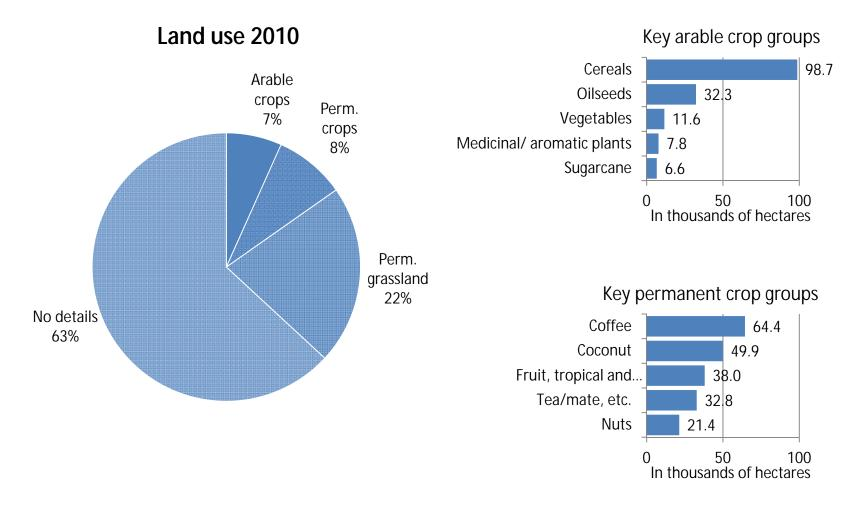








Asia: Use of organic agricultural land 2010 (total: 2.8 million hectares)



Source: FiBL survey 2012



INTERNATIONAL PEDERATION OF DRGANIC AGRICULTURE MOVEMENTS

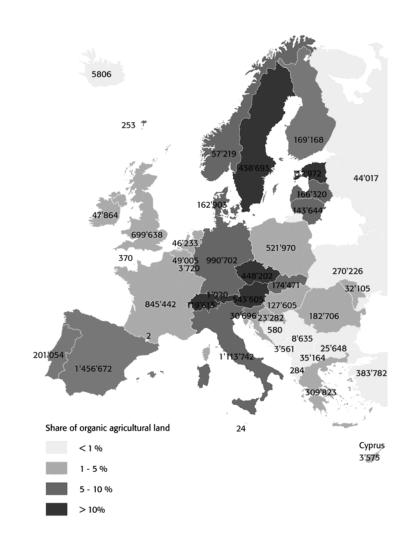
Articles about Asia in the 2012 Edition of "The World of Organic Agriculture"

- Organic Asia 2012Ong Kung Wai
- Organic Agriculture in Azerbaijan
 Vugar Babayev
- Organic Food & Farming in Iran
 Paul Rye Kledal, Hossein Mahmuodi and Majid Mahdavi
 Damghani
- > Overview of Thai Organic Agriculture





Europe: Organic agricultural land by country 2010



Source: FiBL Survey 2012





Organic agriculture in Europe: Key data/indicators 2010

- 10 million hectares of agricultural land are organic (including in conversion areas).
- > This constitutes 2.1 percent of the agricultural land in Europe.
- The organic agricultural land increased by 0.8 million hectares or nine percent in 2010.
- > Amost 280'000 producers were reported.





Organic agriculture in the European Union: Key data/indicators 2010

- Nine million hectares of agricultural land are organic (including in conversion areas).
- > This constitutes 5.1 percent of the agricultural land in the European Union.
- The organic agricultural land increased by 0.7 million hectares or nine percent in 2010.
- > Almost 220'000 producers were reported.





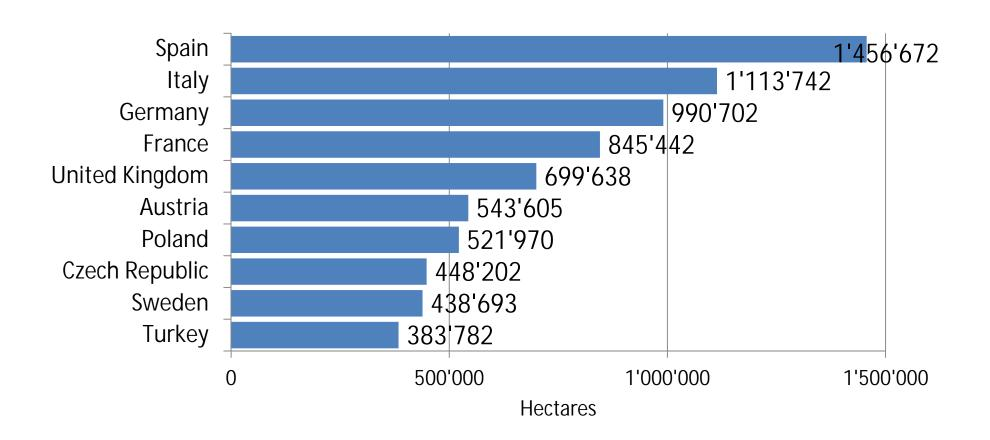
Organic market in Europe: Key data/indicators 2010

- > The market was 19.6 billion euros, an increase of roughly eight percent compared with 2009.
- > The largest market for organic products in 2009 was Germany with a turnover of 6'020 million euros, followed by France (3'385 million euros) and the UK (2'000 million euros).
- As a portion of the total market share, the highest levels have been reached in Denmark, Austria and Switzerland, with five percent or more for organic products. The highest per capita spending is also in these countries and in Luxembourg.





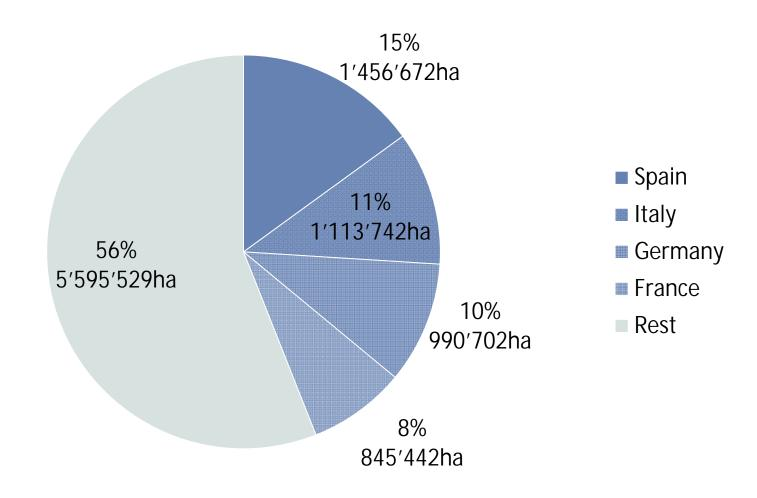
Europe: The ten countries with the most organic agricultural land 2010







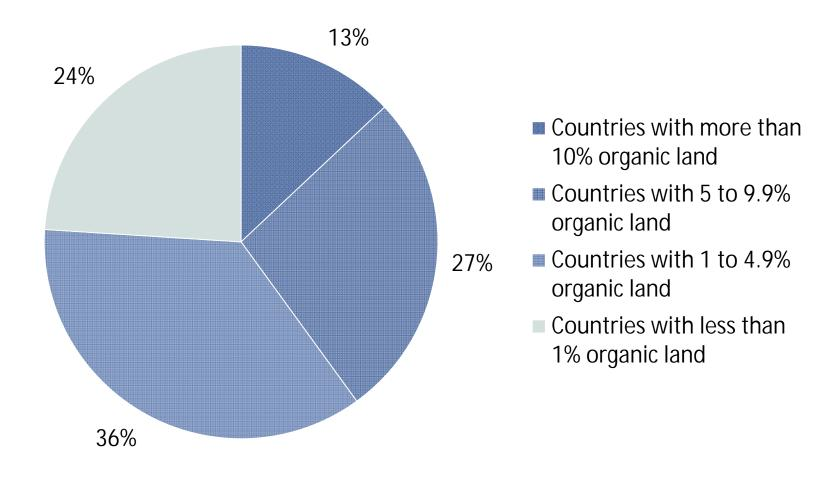
Europe: Distribution of organically managed agricultural land by country 2010 (Total: 10 million hectares)







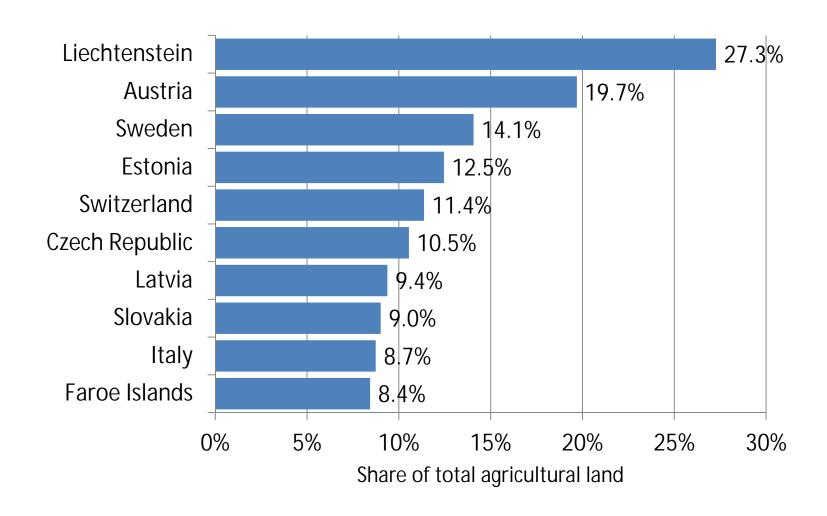
Europe: Distribution of shares of organic land 2010







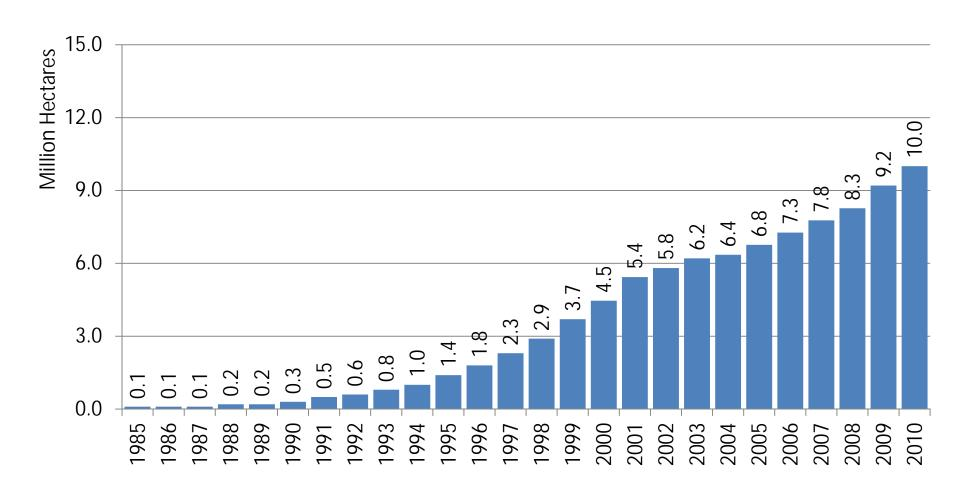
Europe: The ten countries with the highest shares of organic agricultural land 2010







Development of the organic agricultural land in Europe 1985-2010

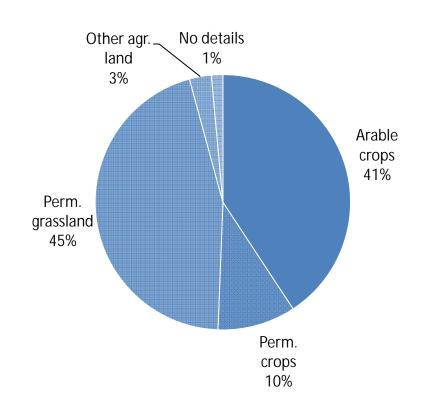




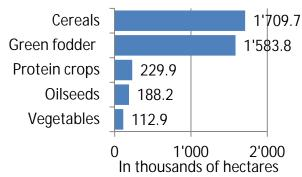


Europe: Use of organic agricultural land 2010 (total: 10 million hectares)

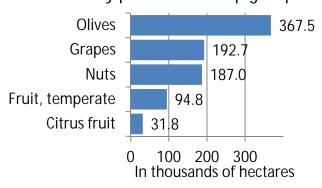
Land use 2010



Key arable crop groups



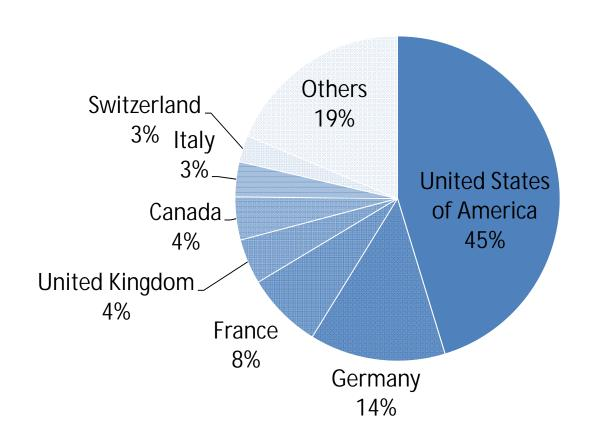
Key permanent crop groups







Distribution of organic sales by country worldwide 2010

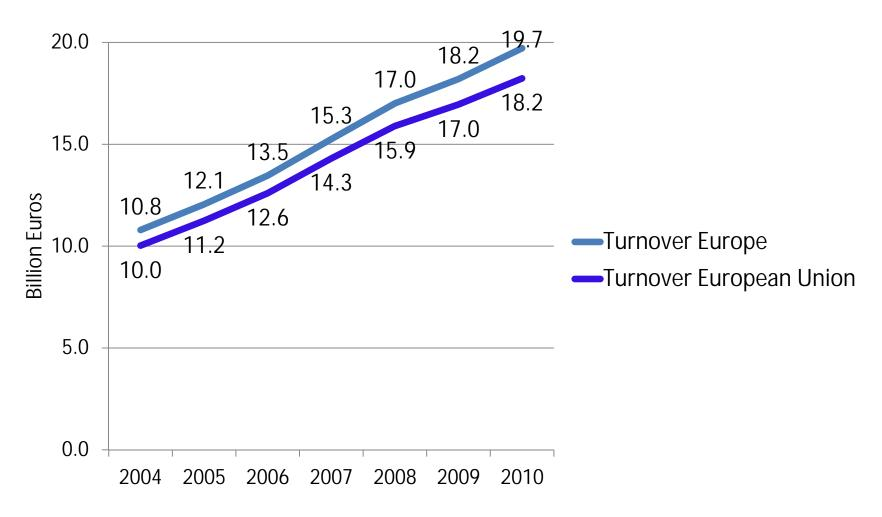






Europe and European Union: Growth of the Organic Market 2004-2010. Growth 2009-2010: +8 percent

Last update: May 5, 2012

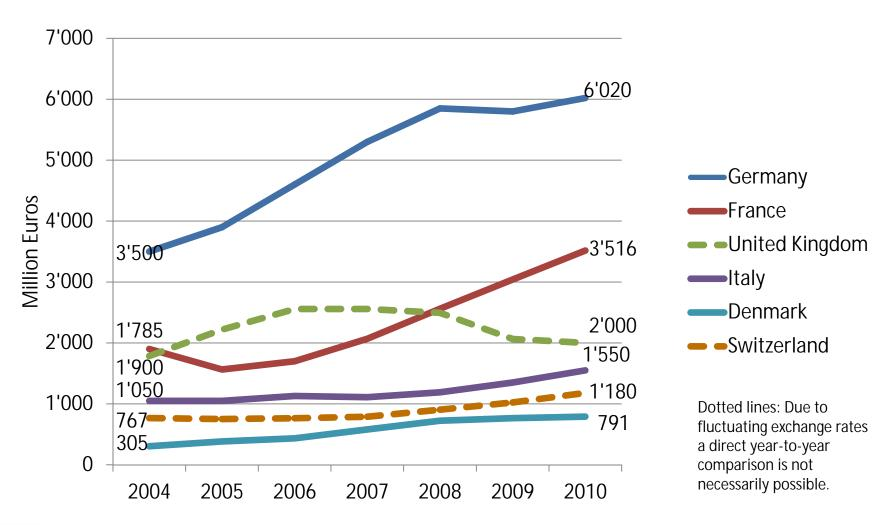






Development of the organic market in selected European countries 2004-2010

Last Upate: May 5, 2012

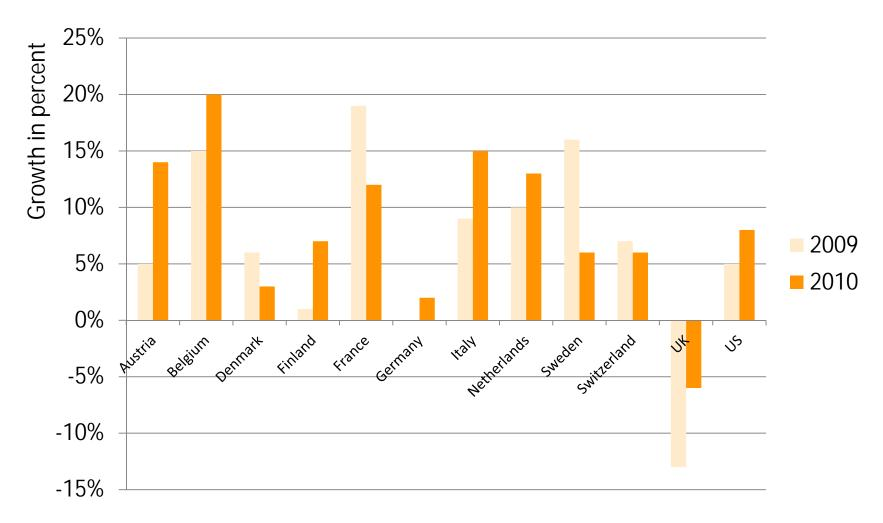






Market growth 2009 and 2010 compared in selected countries

Last update: May 5, 2012

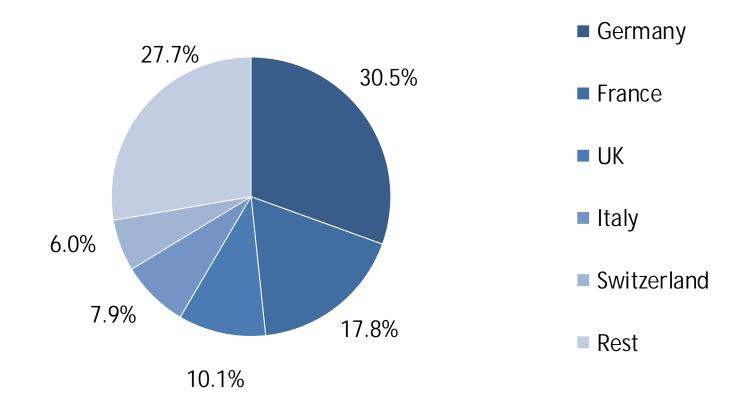






Europe: Distribution of sales of organic food and drink by country 2010 (total: 19.7 billion Euros)

Last update: April 4, 2012

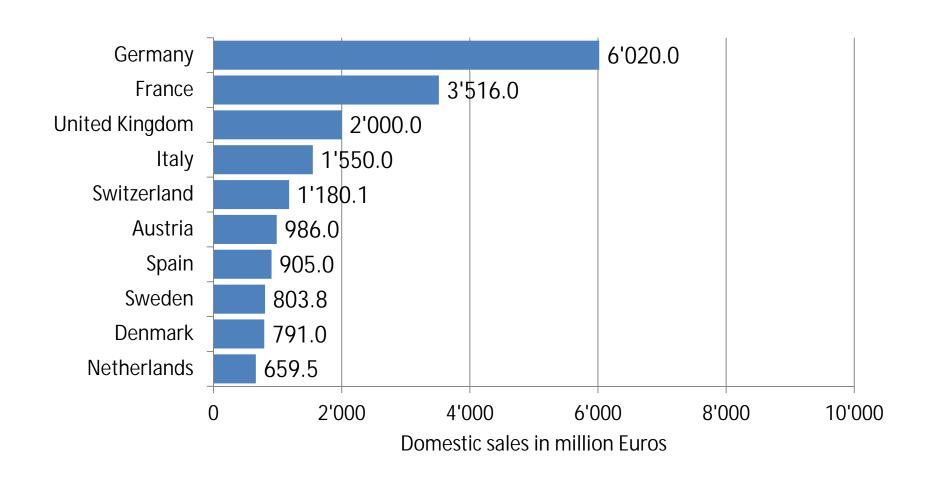






The European market for organic food and drink: The countries with the highest sales 2010

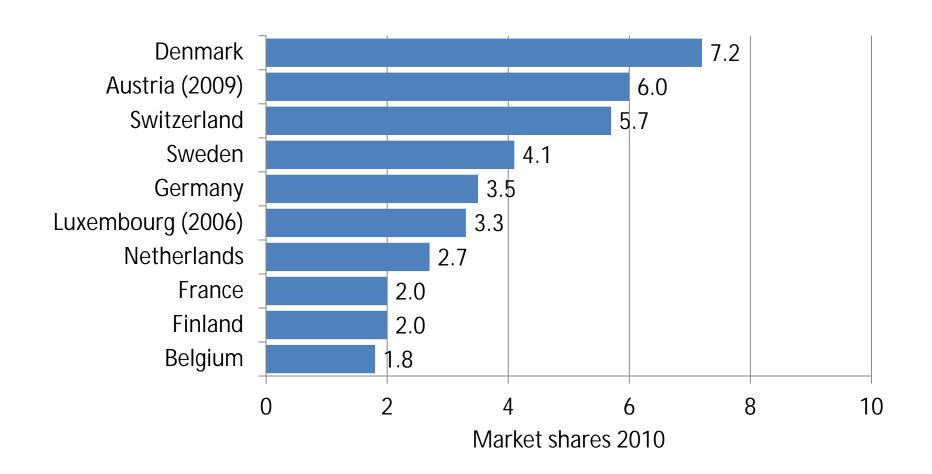
Last update: April 4, 2012







The European organic market for organic food and drink: The countries with the highest shares of organic food sales 2010

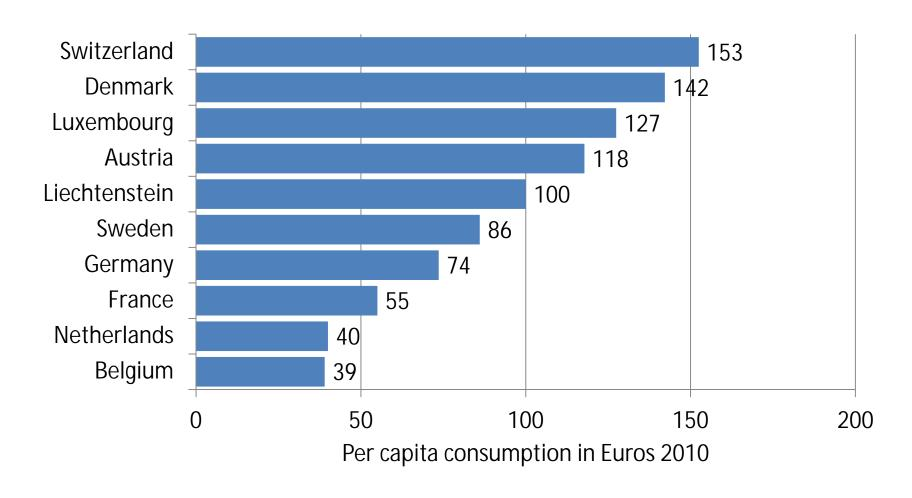






The European market for organic food: The countries with the highest per capita consumption 2010

Last update: April 4, 2012







Articles about Europe in the 2012 Edition of "The World of Organic Agriculture"

- Organic Agriculture in Europe: Overview
 Helga Willer
- The Organic Market in Europe
 Diana Schaack, Helga Willer, and Susanne Padel
- Organic Imports to Germany
 Diana Schaack, Christine Rampold, Helga Willer and Markus Rippin
- Bulgaria: Boom of Organic Agriculture
 Stoilko Apostolov
- Organic Farming in Turkey and the Contribution of Buğday to the Sector's Development
 Gizem Altin Nance





Latin America/Caribbean: Organic agricultural land by country 2010







Latin America: Key figures 2010

- > In Latin America, more than 270'000 producers managed 8.4 million hectares of agricultural land organically in 2010.
- This constitutes 23 percent of the world's organic land and 1.4 percent of the regions agricultural land.
- The leading countries are Argentina (4.2 million hectares), Brazil (1.8 million hectares), and Uruguay (90.93 million hectares).
- The highest shares of organic agricultural land are in the Falkland Islands/Malvinas (35.9 percent), the Dominican Republic (8.5 percent), and French Guiana (7.8 percent).





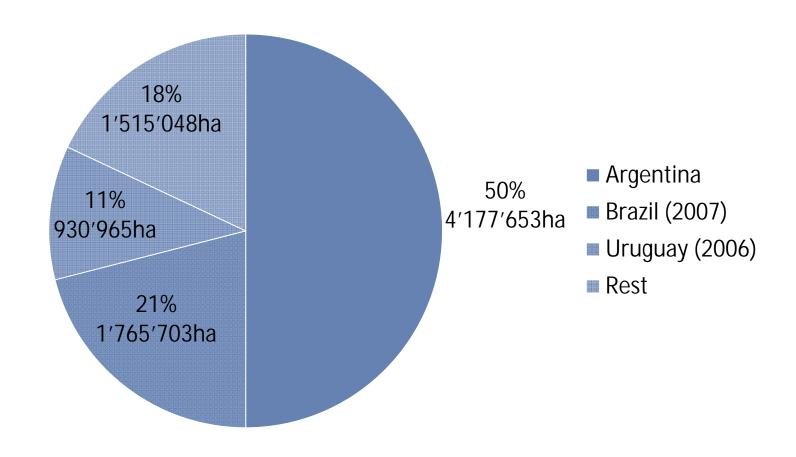
Latin America: Key figures 2010

- North American or Japanese markets. Popular goods are especially those that cannot be produced in these regions, as well as off-season products. Thus, the development of robust local markets is still a major challenge, without which the sustainability of organic production cannot be achieved. Important crops are tropical fruits, grains and cereals, coffee, cocoa, sugar, and meats. Most organic food sales in the domestic markets of the countries occur in major cities.
- > Twenty-two countries have legislation on organic farming, and two additional countries are currently developing organic regulations. Costa Rica and Argentina have both attained Third Country status according to the EU regulation on organic farming.





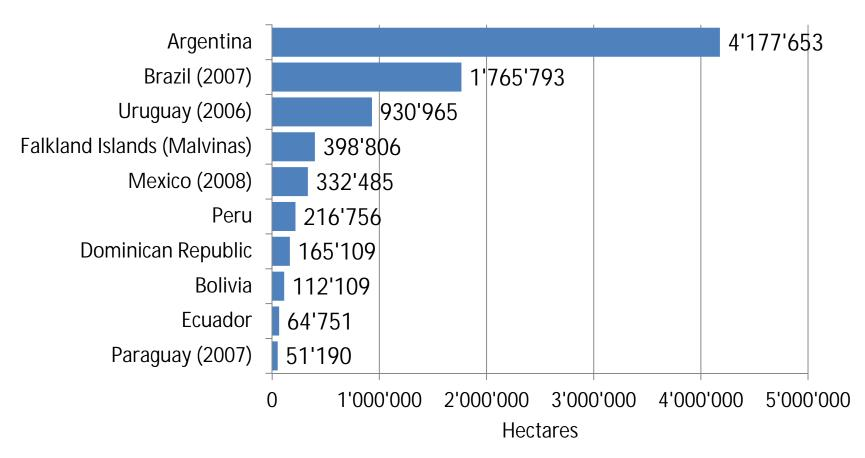
Latin America/Caribbean: Distribution of organic agricultural land by country 2010 (total: 8.4 million hectares)







Latin America/Caribbean: The ten countries with the most organic agricultural land 2010

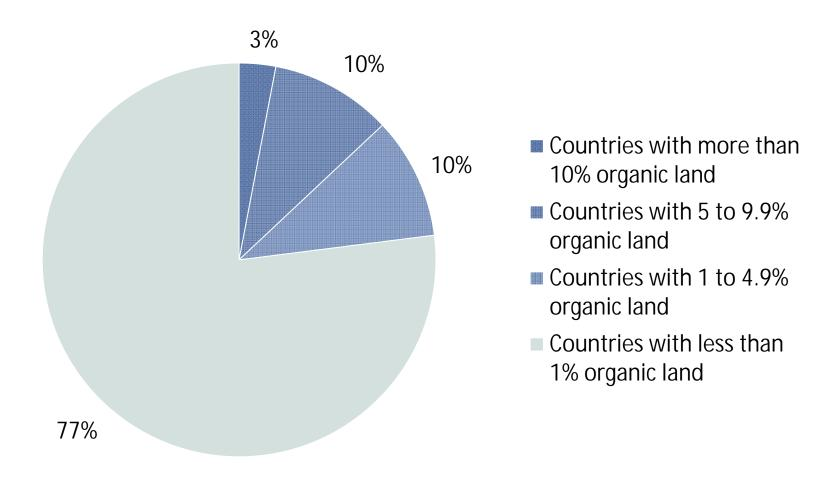


Argentina and Uruguay: Only fully converted area



INTERNATIONAL FEDERATION OF DRIGANIC AGRICULTURE MOVEMENTS

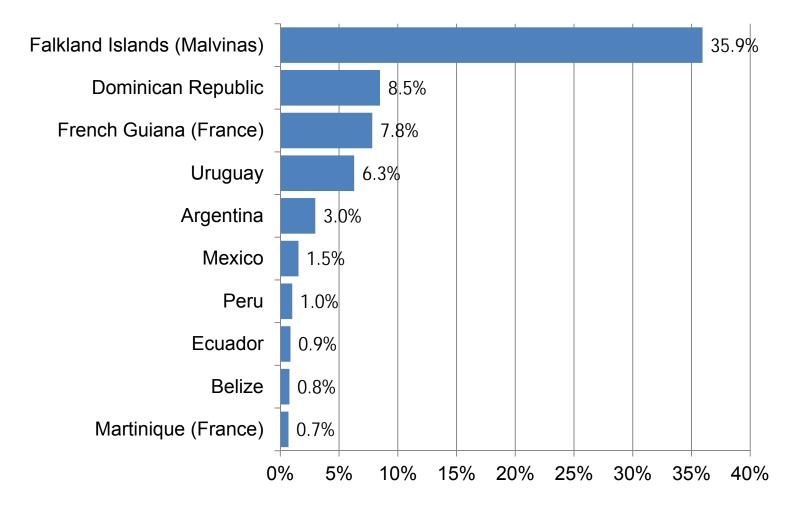
Latin America: Distribution of shares of organic land 2010







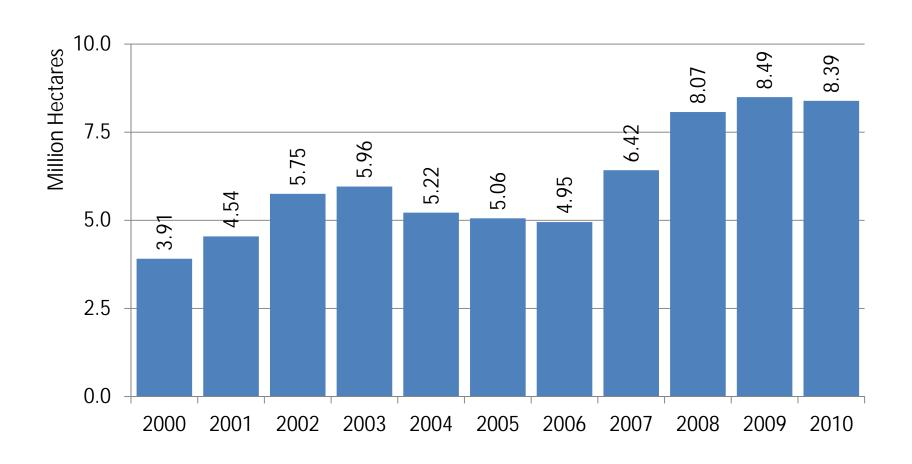
Latin America: The ten countries with the highest shares of organic agricultural land 2010







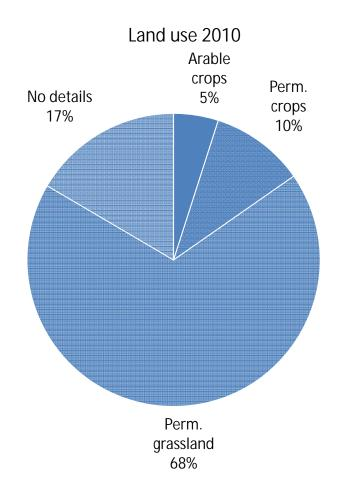
Latin America: Development of organically managed agricultural land 2000-2010

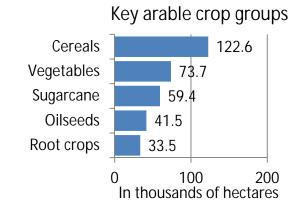


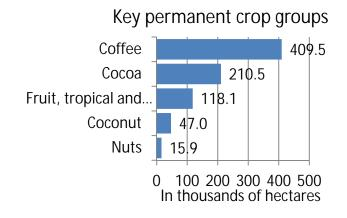




Latin America: Use of organic agricultural land 2010 (total: 8.4 million hectares)











Articles about Latin America and the Caribbean in the 2012 Edition of "The World of Organic Agriculture"

- Organic Farming in Latin America and the Caribbean
 Patricia Flores Escudero
- Peru: The Market for Organic Products
 F. Javier Martinez
- All in Willer/Kilcher (Eds.) 2012: The World of Organic Agriculture. Statistics and Emerging Trends 2012. IFOAM and FiBL, Bonn and Frick





North America: Organic agricultural land by country 2010







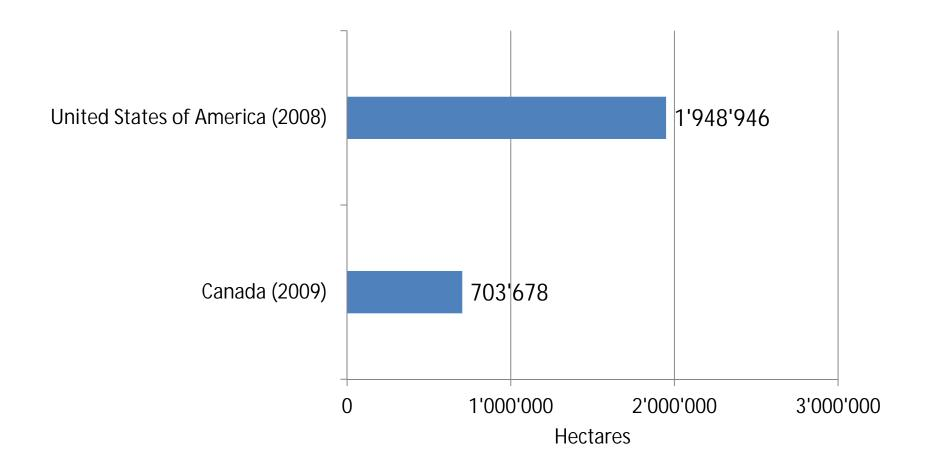
Organic Agriculture in North America: Key figures 2010

- In North America, almost 2.7 million hectares are managed organically, of these nearly two million in the United States and 0.7 million in Canada.
- > This represents approximately 0.7 percent of the total agricultural area in the region and 7 percent of the world's organic agricultural land.
- Organic product sales in 2010 grew by 7.8 percent overall, to reach 28.7 billion US dollars.
- Of that figure, 26.7 billion US dollars represented organic food or 4 percent of the food market. The remaining 2 billion were sales of organic non-foods. In Canada, organic food sales were 2.6 billion Canadian dollars.
- > Projections for 2011 and beyond indicate higher growth rates for organic sales in North America.





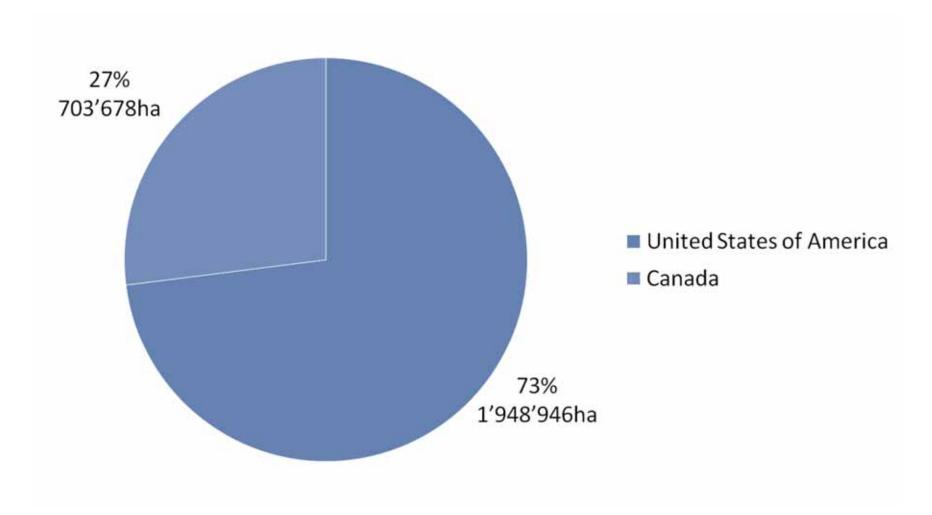
North America: Organic agricultural land 2010







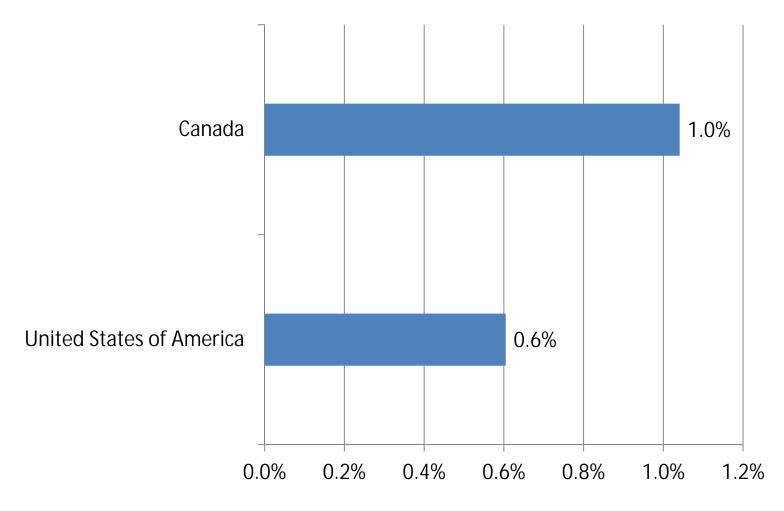
North America: Distribution of organic agricultural land by country 2010 (Total: 2.7 million hectares)







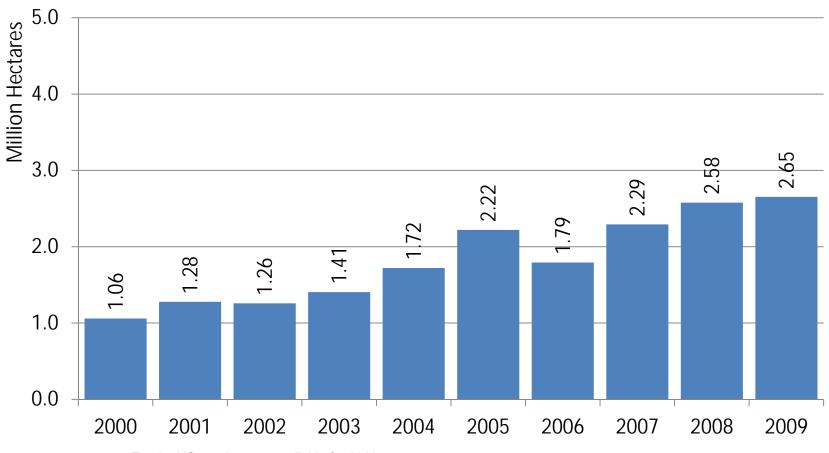
North America: Shares of organic agricultural land 2010

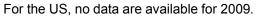






North America: Development of organic agricultural land 2000-2009



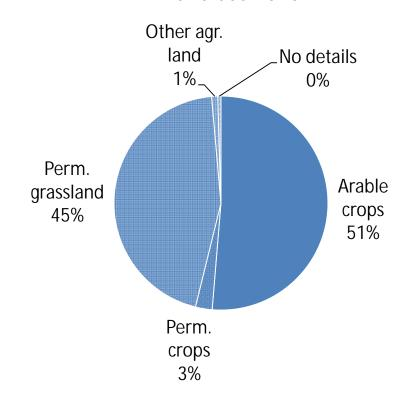


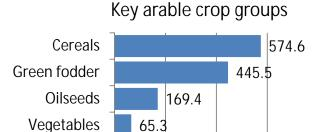


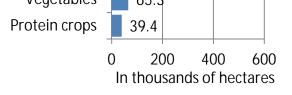


North America: Use of organic agricultural land 2010* (total: 2.65 million hectares)

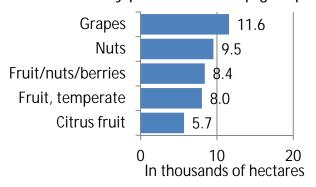








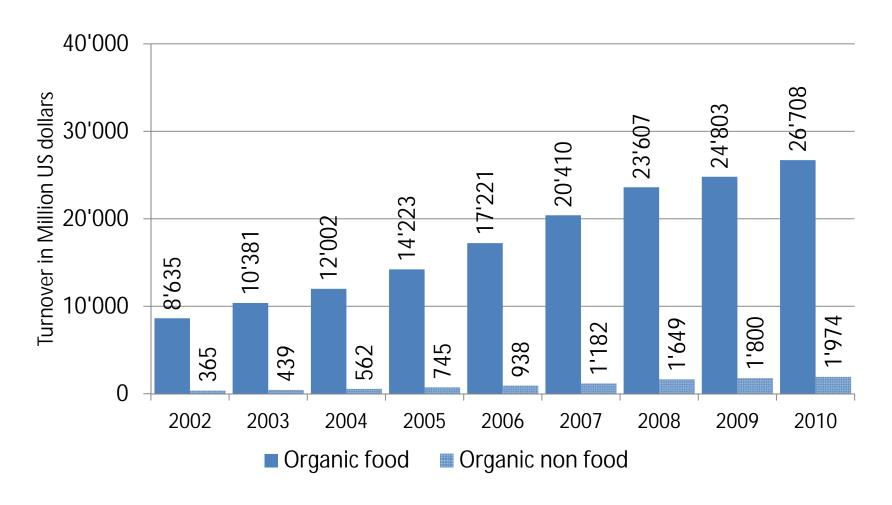
Key permanent crop groups







Development of the US Organic market

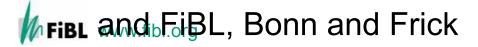






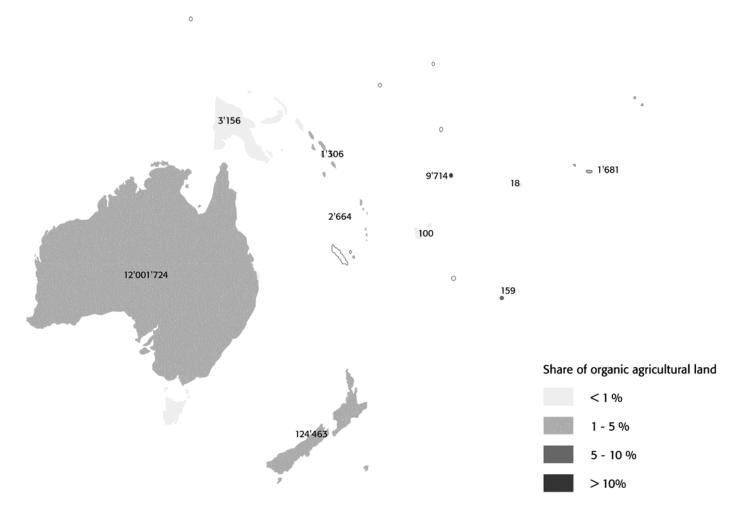
Articles about North America in the 2012 Edition of "The World of Organic Agriculture"

- North American Overview
 Barbara Fitch Haumann
- United States: Country Report
 Barbara Fitch Haumann
- Canada: Country ReportMatthew Holmes and Anne Macey
- All in Willer/Kilcher (Eds.) 2012: The World of Organic
 Agriculture. Statistics and Emerging Trends 2012. IFOAM





Oceania: Organic agricultural land by country 2010







Organic agriculture in Oceania: Key figures 2010

- This region includes Australia, New Zealand, and island states like Fiji, Papua New Guinea, Tonga, and Vanuatu.
- > Altogether, there are 8'483 producers, managing 12.1 million hectares.
- > This constitutes 2.9 percent of the agricultural land in the area and 33 percent of the world's organic land.
- Ninety-nine percent of the organic land in the region is in Australia (12 million hectares, 97 percent of which is extensive grazing land), followed by New Zealand (124'463 hectares), and Samoa (9'714 hectares).
- > The highest shares of all agricultural land are in Samoa (7.9 percent), followed French Polynesia (3.8 percent), Niue (3.2 percent), and Australia (2.9 percent).





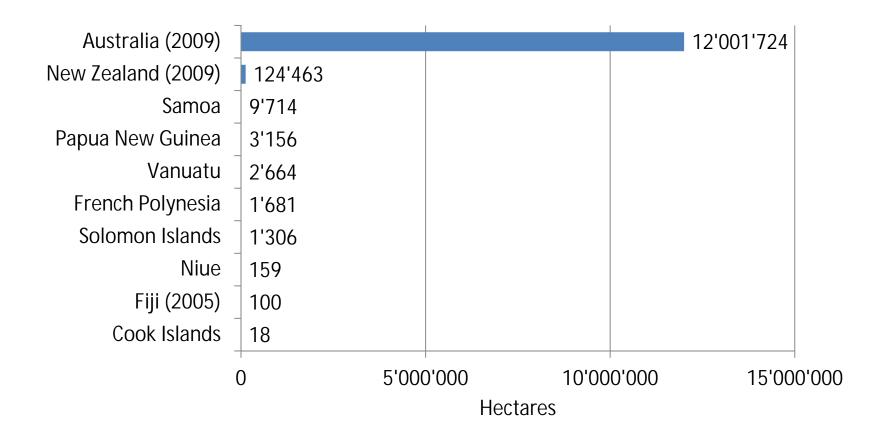
Organic agriculture in Oceania: Key figures 2010

- Growth in the organic industry in Australia, New Zealand and the Pacific Islands has been strongly influenced by rapidly growing overseas demand; domestic markets are, however, also growing. In Australia it was at 947 million Australian dollars in 2009 and in New Zealand at 350 million New Zealand dollars.
- > The biggest change in the Australian domestic market over 2009 was that the Australian Standard for Organic and Biodynamic Products was adopted and published by Standards Australia.
- The year 2010 marked a milestone for the Pacific Region: The International Organic Accreditation Service (www.ioas.org) assessed the Pacific Organic Standard (POS) and found it to be equivalent to the standards requirements of the European Union's organic regulations.





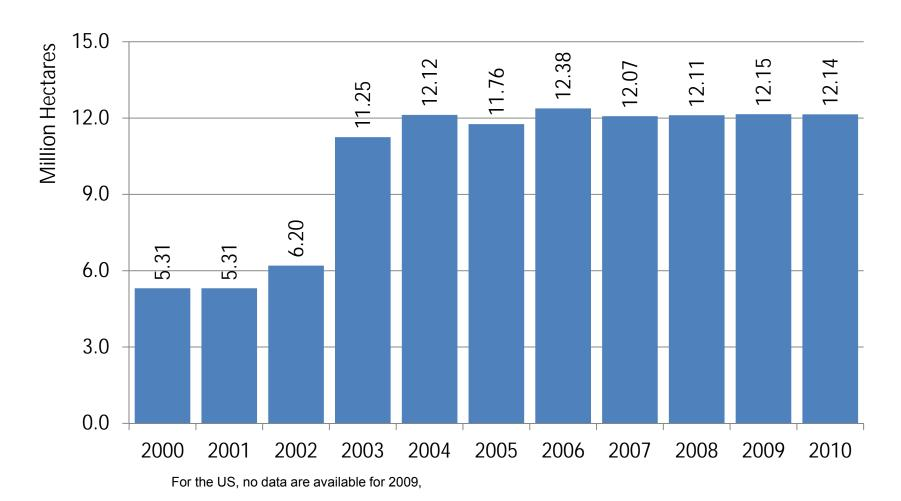
Oceania: Organic agricultural land 2010







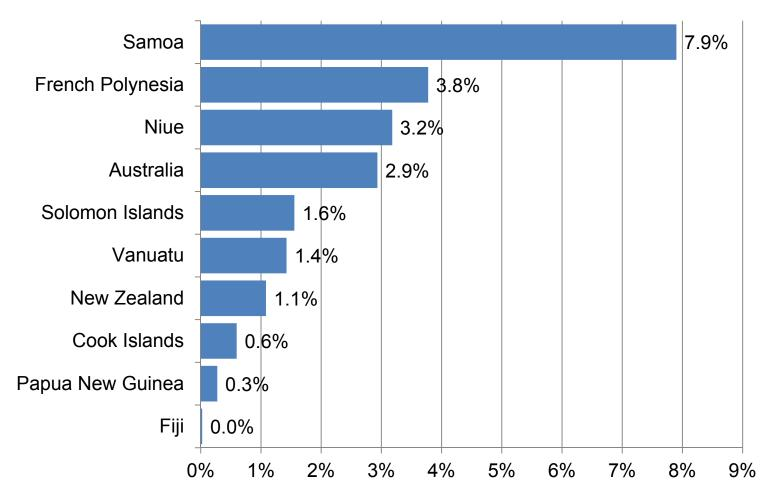
Oceania: Development of organic agricultural land 2000-2010







Oceania: Shares of organic agricultural land 2010

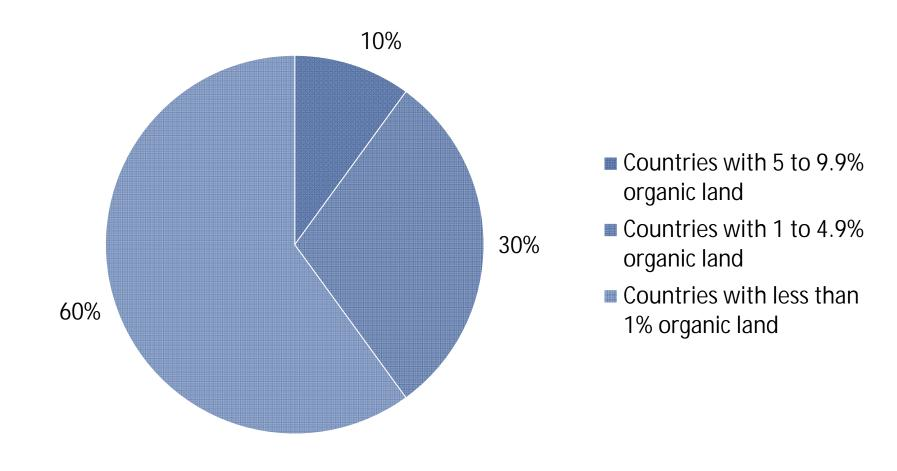




Source: FiBL-IFOAM Survey 2012, based on data from governments, the private organic sector and certifiers.



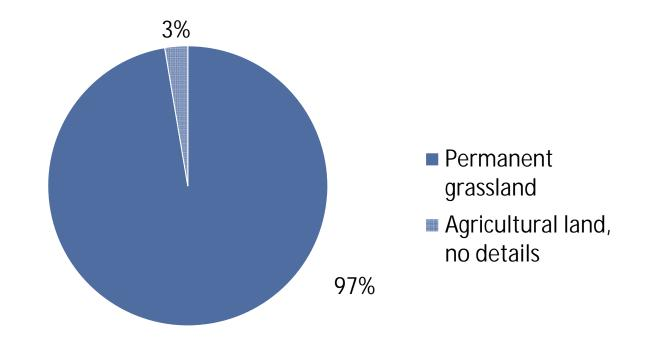
Oceania: Distribution of shares of organic land 2010





INTERNATIONAL PEDERATION OF DRIGANIC AGRICULTURE MOVEMENTS

Oceania: Use of organic agricultural land 2009 (total: 12.14 million hectares)







Articles about Oceania in the 2012 Edition of "The World of Organic Agriculture"

- Organic Farming in Australia
 Els Wynen and Alexandra Mitchell
- The Pacific IslandsKaren Mapusua
- All in Willer/Kilcher (Eds.) 2012: The World of Organic Agriculture. Statistics and Emerging Trends 2012. FiBL and IFOAM, Bonn and Frick



